

## PRUSIK ASIA FUND PLC PRUSIK INVESTMENT MANAGEMENT LLP

Authorised & Regulated by the Financial Services Authority: Schedule 5 An Independent, Asian Specialist, Investment Management Team

#### **NAV Updates**

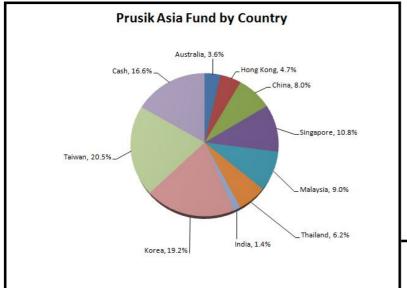
Series	Jan 2011	MTD	YTD
Class A	169.43	-2.27	-2.27
Class B	169.50	-2.27	-2.27
Class C (G	SDP) 91.89	-2.40	-2.40
Class D (S	GD) 234.03	-2.45	-2.45

Fund Size \$220m

#### **Performance**

2005Q4	+8.86%
2006	+33.94%
2007	+21.88%
2008	-20.84%
2009	+26.59%
2010	-2.66%
2011 (YTD)	-2.27%

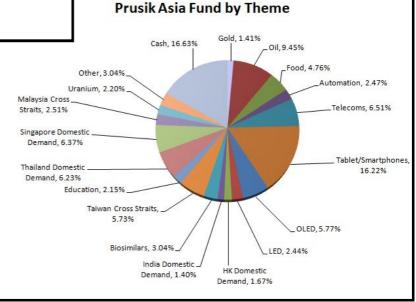
# PRUSIK ASIA FUND TOP LINE FIGURES — JANUARY 2011



Number of holdings 34
Percentage of Fund invested 83.4%

	Top 5 Holdings	%
1	OVERSEA-CHINESE BANKING CORP	3.3%
2	HON HAI PRECISION INDUSTRY	3.3%
3	SIAM CEMENT PUBLIC CO LTD	3.2%
4	LG ELECTRONICS INC	3.2%
5	CELLTRION INC	3.0%

Futures	%
MSCI SING IX ETS Feb11	-5.4%
KOSPI2 INX FUT Mar11	-7.7%



PAF Monthly Performance													
Year	Jan	Feb	Mar	Apr	May	Jun	Jul	Aug	Sep	Oct	Nov	Dec	YTD
2005										-1.9	5.64	5.08	8.86
2006	7.71	0.09	1.84	10.1	-1.95	-0.45	-1.72	0.02	1.23	3.9	7.64	1.97	33.94
2007	-0.01	1.28	3.05	4.08	3.58	4.79	3.77	-3.75	5.67	2.61	-6.33	1.93	21.88
2008	-6.78	6.91	-8.06	1.81	0.67	-7.69	0.21	-5.34	-5.33	-7.37	0.02	9.75	-20.84
2009	-6.9	-2.9	11.2	4.46	10.7	-2.69	6.77	-4.94	6.42	-2.45	4.08	2.12	26.59
2010	-9.67	-2.62	3.66	1.67	-7.15	-0.54	0.96	2.98	7.80	0.74	-0.38	1.08	-2.66
2011	-2.27												-2.27

Key Parties to Fund	
Investment Manager	Prusik Investment Management LLP
Administrator	Citi Hedge Fund Services (Dublin)
Custodian	Brown Brothers Harriman (Dublin)
Auditor	Ernst & Young
Legal Advisors	Dillon Eustace (Dublin) Simmons & Simmons (London)

Prusik Investment Management LLP First Floor, 46 Hays Mews, London, W1J 5QD. Tel: (+44) 20 7493 1331

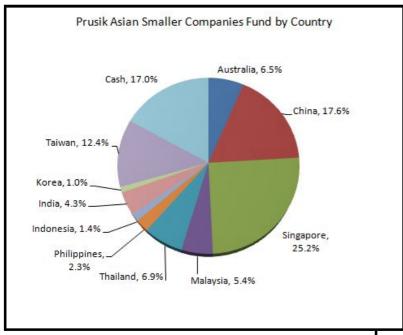
Email: emma.bonham@prusikim.com

Web: www.prusikim.co.uk Fax: (+44) 20 7493 1770

USD				
Weekly (Friday)				
USD100,000				
USD10,000				
2 business days				
2 business days				
•				
\$ Non distributing				
\$ Distributing				
£ Hedged Distributing				
SGD Hedged Distributing				

Manager FeesManagement Fee1.5% p.a. paid monthly in arrears.Performance Fee10% of NAV appreciation. With a 6% hurdle.

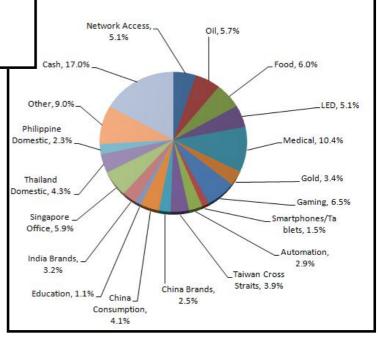
### PRUSIK ASIA SMALLER COMPANIES FUND **TOP LINE FIGURES — JANUARY 2011**



Number of holdings Percentage of Fund invested 83.02%



Futures	%
MSCI SING IX ETS Feb11	-12.4%



Prusik Asian Smaller Companies Fund by Theme

PASCF Monthly Performance													
Year	Jan	Feb	Mar	Apr	May	Jun	Jul	Aug	Sep	Oct	Nov	Dec	YTD
2008	-	-	-2.44	0.52	0.26	-6.71	-3.49	-5.53	-8.52	-5.94	0.05	6.87	-21.6
2009	-3.6	-2.1	5.6	16.7	17.7	-3.7	8.9	-2.01	5.48	-2.16	4.42	4.81	59.7
2010	-0.7	-1.52	3.68	3.23	-4.23	1.20	0.83	2.74	7.45	3.62	-2.11	1.67	16.43
2011	-2.15				·			·					-2.15

Prusik Investment Management LLP
Citi Hedge Fund Services (Dublin)
Brown Brothers Harriman (Dublin)
Ernst & Young
Dillon Eustace (Dublin) Simmons & Simmons (London)

Prusik Investment Management LLP First Floor, 46 Hays Mews, London, W1J 5QD. Tel: (+44) 20 7493 1331 Email: emma.bonham@prusikim.com

Web: www.prusikim.co.uk Fax: (+44) 20 7493 1770

Key Terms

Denomination USD Weekly (Friday) Dealing Day USD100,000

Minimum Subscription Min Subsequent

Subscription USD10,000 Subscription Notice Period 2 business days Redemption Notice Period 2 business days

Dividends

Class A \$ Non distributing Class B \$ Distributing Class C £ Hedged Distributing Class D SGD Hedged Distributing

Manager Fees

Performance Fee

1.5% p.a. paid monthly in Management Fee arrears.

10% of NAV appreciation. With a 6% hurdle.

This document is issued Prusik Investment Management LLP and is for private circulation and information purposes only. Prusik Investment Management LLP is authorised and regulated by the Financial Services Authority in the United Kingdom. The information contained in this document is strictly confidential and does not constitute investment advice, nor an offer or solicitation to buy or sell any securities and or derivatives or to make any investment decision and may not be reproduced, distributed or published by any recipient for any purpose without the prior written consent of Prusik Investment Management LLP.

The value of investments and any income generated may go down as well as up and is not guaranteed. You may not get back the amount originally invested. Past performance is not necessarily a guide to, or indicative of, future results. Changes in exchange rates may have an adverse effect on the value, price, or income of investments.

The information and opinions contained in this document are for background purposes only, and do not purport to be full or complete. Please refer to the fund prospectus for more detail. The information given is not exhaustive and does not constitute legal or tax advice. Prospective investors and investors alike should consult their own professional advisers as to the implications of their subscribing for, purchasing, holding, switching or disposing of shares under the laws of the jurisdictions in which they may be subject to tax. No representation, warranty, or undertaking, express or limited, is given as to the accuracy or completeness of the information or opinions contained in this document by any of Prusik Investment Management LLP, its partners or employees and no liability is accepted by such persons for the accuracy or completeness of any such information or opinions. As such, no reliance may be placed for any purpose on the information and opinions contained in this document.